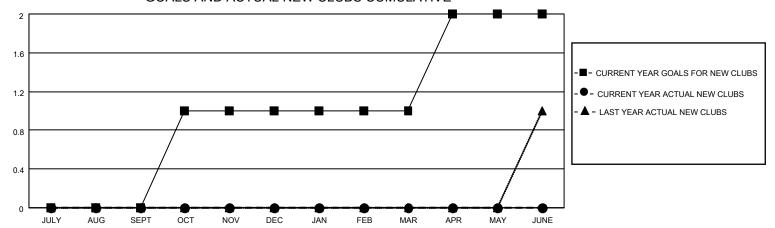
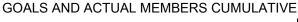
## MONTHLY MEMBERSHIP PROGRESS REPORT

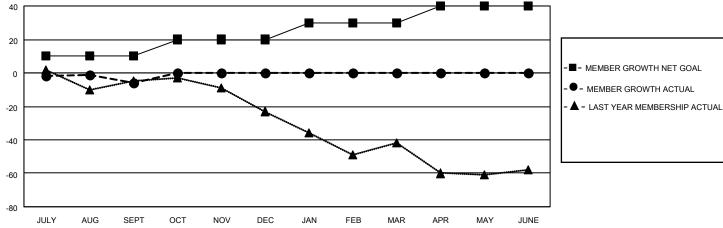
LOCATION OHIO District 13 OH6 Results as of: 9/30/2022

Clubs RESULTS FOR 2022-2023				Members RESULTS FOR 2022-2023			
JULY/AUG/SEPT	0	0	0	JULY/AUG/SEPT	10	22	28
OCT/NOV/DEC	1	0	0	OCT/NOV/DEC	10	0	0
JAN/FEB/MAR	0	0	0	JAN/FEB/MAR	10	0	0
APR/MAY/JUNE	1	0	0	APR/MAY/JUNE	10	0	0

## GOALS AND ACTUAL NEW CLUBS CUMULATIVE







DROPPED CLUBS: 0		12 CLUBS OF 56 ADDED 1 OR MORE NEW MEMBERS	GENDER DISTRIBUTION		
		MORE NEW MEMBERS	MALE	1,078 (67.88%)	
			FEMALE	499 (31.42%)	
DROPPED MEMBERS			NON BINARY	0 (0.00%)	
	•		PREFER NOT TO ANSWER	11 (0.69%)	
DECEASED	6				
CLUB CANCELLED	0	CLICK HERE FOR CUMULATIVE	TOTAL FAMILY UNIT MEMBERS	s 378	
OTHER	22	MEMBERSHIP DATA			
TOTAL 28			FAMILY MEMBERS PAYING HALF DUES 192		